





Review Article

Cloninger's personality model in fibromyalgia syndrome: A systematic review and meta-analyses

Mina Vesal¹; *Karim Asgari¹; Hamidreza Roohafza²; Peyman Adibi³

¹Department of Psychology, University of Isfahan, Isfahan, Iran.
 ²Cardiac Rehabilitation Research Center, Cardiovascular Research Institute, Isfahan University of Medical Sciences, Isfahan, Iran.
 ³Gastroenterology and Hepatology Research Center, Isfahan University of Medical Sciences, Isfahan, Iran.

Abstract

Introduction: Fibromyalgia Syndrome (FMS) is a widespread chronic musculoskeletal pain disorder. Although many treatments are available for fibromyalgia, management remains a challenge. Recent evidence suggests that personality traits may influence fibromyalgia.

Materials and Methods: According to PRISMA guidelines, this systematic review and meta-analysis explored harm avoidance and self-directedness in fibromyalgia patients using Cloninger's personality model. The meta-analysis included 14 studies evaluating harm avoidance and 11 studies evaluating self-directedness in patients with fibromyalgia compared with healthy individuals. Reported data from primary studies were pooled in a random-effects model using the Hedges' g approach.

Results: Fibromyalgia patients demonstrated high harm avoidance (Hedges' g= 1.31; 95% CI: 0.97 to 1.65) and low self-directedness (Hedges' g= -0.71; 95% CI: -1.00 to -0.42) comparing to healthy individuals. Additionally, the results showed that high harm avoidance was significantly related to an increased risk of FMS, although high self-directedness played a protective role against it.

Conclusion: The results demonstrated that high harm avoidance and low self-directedness are distinct personality traits in patients with fibromyalgia. Early identification and evaluation of a profile of high harm avoidance and low self-directedness may help conceptualize the underlying complex mechanisms of fibromyalgia. Additionally, it could identify patients who are more prone to entering a vicious cycle of disability and pain. Further research is required to understand the role of personality characteristics better.

Keywords: Fibromyalgia, Personality, Temperament

Please cite this paper as:

Vesal M, Asgari K, Roohafza H, Adibi P. Cloninger's personality model in fibromyalgia syndrome: A systematic review and meta-analyses. Journal of Fundamentals of Mental Health 2023 Jul-Aug; 25(4): 215-230.

Introduction

Fibromyalgia Syndrome (FMS) is a widespread chronic pain condition throughout the body characterized by subjective complaints with no objective diagnostic criteria. However, the pathogenesis and diagnosis of FMS need to be better understood (1,2). This condition is classified as central sensitization syndrome, whose cardinal manifestation is chronic, non-inflammatory, and diffuse musculoskeletal pain (3,4). The diagnosis of FMS is usually based on medical history and physical examination to rule out other biomedical causes (5-7). Due to its

*Corresponding Author:

Department of Psychology, University of Isfahan, Isfahan, Iran. k.asgari@edu.ui.ac.ir Received: Jan. 20, 2023 Accepted: May. 17, 2023 unknown etiology and unpredictable remitting/relapsing cycles, FMS is often called a "mysterious disease." Therefore, FMS diagnosis and management have become challenging for clinicians (8,9). The prevalence of FMS is estimated to be around 3-6%, of which more than 90% of patients are female (10,11). The onset of FMS typically occurs between 45 and 60 years of age (12). Widespread pain and a general reduction in the pain threshold may lead to diminished quality of life (13). In addition to personal discomfort, FMS may cause an economic downturn for the family and, owing to its costs is associated with a high burden on society (14-16). Many researchers have addressed neurochemical imbalances in the central nervous system of patients with FMS. These imbalances may manifest as generalized pain and hypersensitivity somatic with anatomically spread hyperalgesia (17,18). In addition to pain, this condition is associated with debilitating fatigue, sleep disruption, morning stiffness, paresthesia, and neurocognitive deficits (19,20). Several studies have listed numerous complex etiological routes into FMS. such as genetics, personality traits, sensitization, the hypothalamus-pituitary-adrenal axis, and stressors (21). Hence, FMS can result from an interaction between biological, psychological, and social factors (21-23). Extensive research on FMS psychological aspects has confirmed that personality traits and individual characteristics may act as differential variables to determine how pain is experienced. Thus, it has been speculated that psychological factors, such as personality traits, play an essential role in the development and maintenance of FMS and the severity of reported symptoms and complaints (24,25). For this reason, in the last decade, research has increasingly focused on the role of personality traits in FMS patients.

Personality traits are enduring styles of action, thought, and feeling that determine how individuals react to external stimuli and cope with stressful situations (26-28). Recent research suggests that pain may be ameliorated or exacerbated by personality traits, such as harm avoidance and neuroticism, which substantially affect how pain is experienced (25,29).

Furthermore, personality traits determine patient medication adherence and the utilization of medical services (30,31). Assessment of personality traits in FMS patients is important because of its contribution to a deeper understanding of patients and their management (32). Due to the challenges in measuring personality traits, the role of personality traits in FMS remains to be seen. Some of the reported results are contradictory, as some studies have claimed that certain personality traits might be more evident in FMS patients (33-36), whereas others have found no defined profiles (37-39). Findings are still inconsistent.

Cloninger's personality model assumes that the personality causal structure is based on the underlying biogenetic mechanisms and environmental influences (40). Cloninger's model consists of four temperament dimensions three character dimensions. These and dimensions are viewed as the result of continuous interactions over a person's lifetime (41). Temperament refers to the emotional core of personality and is based on genetics. However, character refers to the cognitive core of personality, which is influenced by experience and cultural learning (42,43). The four dimensions of temperament that are moderately heritable and stable throughout life include harm avoidance, reward dependence, novelty seeking, and persistence (42,44). Selfdirectedness, cooperativeness, selfand transcendence are character dimensions that reflect individual differences in goals, values, and self-conscious emotions (45).

According to Cloninger's model, some studies suggest that chronic pain conditions are characterized by higher harm avoidance and lower self-directedness (40,42,44-47). Naylor et al., in their critical review, used Cloninger's model and highlighted that individuals with different chronic pain types exhibit a profile of significantly higher harm avoidance and lower self-directedness compared to healthy subjects (44). A recent systematic review of personality traits in FMS patients also confirmed that harm self-directedness avoidance and were distinguishing traits among patients with fibromyalgia (46).

This paper solely focused on harm avoidance and self-directedness of Cloninger's model, and other features were not considered. Although several studies have reported high harm avoidance and low self-directedness in FMS patients (e.g., 47-51), no meta-analysis has been conducted to summarize these studies. Therefore, this paper examined the hypothesis of a high level of harm avoidance and a low level of self-directedness in FMS patients and overviewed the role of these personality traits in developing and maintaining fibromyalgia. To accomplish this, two separate meta-analyses investigated harm avoidance and selfdirectedness in patients with FMS.

Materials and Methods

This article summarized and synthesized harm avoidance and self-directedness as personality traits in FMS patients by systematically searching publications in the electronic database for all articles published up to August 31, 2022. No time barriers were placed on the search. The following MeSH terms were used for electronic searches with Boolean operators: "Personality", "Temperament", "Character", "Personality", Profiles", "Individual Differences", "Fibromyalgia," and "Fibrositis." The search terms were intentionally broad to maximize the identification of relevant papers based on background reading. Therefore, these terms were also searched: "Harm Avoidance", "Selfdirectedness", "The Temperament and Character Inventory", "Cloninger's Model", "Widespread Chronic Pain," and "Chronic Diffuse Pain".

The databases used were PubMed, EMBASE, PsychINFO, Social Sciences Citation Index (SSCI), Science Direct, and Scopus. Additionally, the references listed in the retrieved articles were manually reviewed to identify additional pertinent publications.

This review was carried out by the Preferred Reporting Items for Systematic Reviews and Meta-Analyses (PRISMA) guidelines (Figure.1) (52).

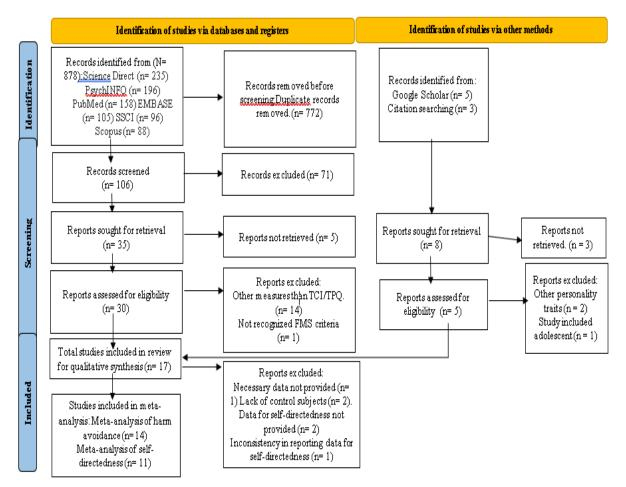


Figure 1. Flow chart of the report selection process (PRISMA-guided process)

In this review, the inclusion criteria were comprised of studies with adult patients, age range between 18 to 65, diagnosis of FMS, and using the Temperament and Character Inventory (TCI) or the Tridimensional Personality Questionnaire (TPQ) (53). The definite diagnostic criteria were in line with FMS diagnostic criteria established by the American College of Rheumatology (ACR) (54). Therefore, only studies with a clear definition of FMS and time criteria for diagnosis were selected. Two authors independently screened all potentially eligible studies to exclude irrelevant papers.

Consequently, full-text versions of relevant papers were retrieved and reviewed regarding the criteria.

Additionally, one study (48) was included after personal communication with the authors provided the standard deviation of harm avoidance and self-directedness for patients and healthy controls. Titles, abstracts, and full texts were excluded from the systematic review based on primary exclusion criteria. Secondary exclusion criteria determined the meta-analyses sample (Box 1).

Box 1. Primary and secondary study exclusion criteria
Primary study exclusion criteria — systematic review
- Other disease than fibromyalgia
- Included elderly adults (age ≥ 65) or adolescents (≤ 18 years)
- Not used Cloninger's model of personality
- No raw data on TPQ/TCI dimensions (harm avoidance and self-directedness)
- Not reported basic sample information (number of participants, gender structure)
- No definite diagnostic fibromyalgia criteria
Secondary study exclusion criteria — meta-analysis
- No comparison between patients and healthy subjects
- Not reported standard error/standard deviation and variance
- Without reporting data separately for patients and healthy subjects

Each title and abstract were read and judged based on the inclusion/exclusion criteria at the initial screening stage. According to those criteria. at the final stage, authors independently evaluated full papers for further scrutiny of relevant studies. Any differences in verdict were followed by a discussion to reach a consensus. The remaining studies met the inclusion criteria. Figure 1 depicts the stages at which studies were identified and the number of studies excluded.

The required information was summarized and organized by an Excel and Mendeley software extraction table. Meta-analysis was conducted using the second version of the comprehensive meta-analysis (CMA.2) software package. Effect sizes (Hedges' g) were calculated and pooled with a random-effects model. The effect sizes in a pooled forest plot were calculated with 95% confidence intervals (95% CIs), and a P < 0.05 was considered significant. Heterogeneity across studies was evaluated by Cochran's Q test and I2 statistics index (55). Publication bias was investigated by funnel plot and Egger's test (56).

A total of 878 records were identified through electronic databases. One hundred and six articles were identified after duplicates were removed. After including other exclusion criteria, 30 articles were assessed for eligibility. Further to this, 15 articles were removed at the eligibility stage. Additionally, a manual search of the reference lists of the remaining studies was conducted to find further relevant studies. Two studies were found by hand search. Overall. 17 full-text articles were systematically reviewed in this study. Figure 1 summarizes the screening procedure based on PRISMA guidelines. Two features were analyzed in the meta-analysis stage: harm avoidance and self-directedness. For harm avoidance, 14 studies were found, two of which compared two distinct, non-overlapping groups of FMS patients with healthy controls (49,50). As a result, they were included separately in the meta-analysis; therefore, 16 groups were extracted for harm avoidance. For selfdirectedness, 11 studies met meta-analysis criteria. Similarly, two studies (49,50) that compared two groups of FMS patients with healthy controls were included separately in the meta-analysis; as a result, 13 groups were included in the meta-analysis for this feature.

Studies were conducted in 7 different countries: Spain (n=3), Italy (n=3), Sweden (n=2), Brazil (n=2), Turkey (n=2), Israel (n=1), and Korea (n=1). All the cases and controls were women, except in two studies (57,58),

including male participants (35 males enrolled). The meta-analysis included 1,029 FMS cases and 1,428 control subjects (total N= 2,457).

For each study, the effect size was computed from the data reported in the articles (e.g., means, standard deviations, sample size) using Hedges' g unbiased approach. Table 1 summarizes the findings and details of all primary studies.

Data extraction and coding of the primary articles included: 1- characteristics of the publication (e.g., authors, year of publication, country); 2- characteristics of the sample (e.g., total sample size, mean age, gender was coded as the frequency of women in a sample); 3criteria used to diagnose fibromyalgia syndrome; 4- tools used to explore personality traits (Box 1).

According to Cloninger's personality model, human personality is formed by temperament (mainly genetically determined and relatively stable over a lifetime) and character (predominantly developmentally) (59,60).

The studies reviewed in this paper included the TCI (11 articles), TCI-Revised (TCI-R) (5 articles), and TPQ (1 article). The remainder of this subsection provides more details on these questionnaires.

The TPQ included only three higher-order personality dimensions of temperament: harm avoidance, novelty seeking, and reward dependence, as measured by the 100-item selfreported true/false questionnaire. Based on the TPQ, the TCI, a 240-item true/false questionnaire, was developed by Robert Cloninger to assess the seven factors of the psychobiological model of personality: four temperament dimensions (novelty seeking, harm avoidance, reward dependence, and persistence) and three character dimensions (self-directedness, cooperativeness, and selftranscendence). Subsequently, in 1999. Cloninger developed a revised version of the TCI (TCI-R), consisting of 240 items on a 5point Likert scale ranging from 1 (definitely false) to 5 (definitely true) (53,61,62). The differences between TPQ and TCI are small,

and high correlations have been reported between scores on the TPQ and TCI dimensions (63). Among the articles reviewed systematically in this study, 12 articles applied the ACR 1990 criteria, three articles used the 2010 ACR diagnostic criteria, and one study used the 2016 revision criteria. One study should have reported a specific version of the criteria. ACR criteria are introduced in this subsection. The 1990 ACR official diagnostic criteria for FMS required tenderness in at least 11 of 18 tender point sites on the body when a pressure of 4 kg/cm was applied for at least three months and the presence of extended widespread pain for diagnosis (64,65). To simplify the diagnostic process, the ACR 2010/2011 criteria abandoned the tender point count as a requirement for diagnosis. They emphasized patient symptoms, including nonpainful and cognitive disorders (8,66). Based on the 2016 revision criteria: [1] Generalized pain (pain in four out of five regions) for at least three months, [2] Widespread Pain Index (WPI)≥ 7, Symptom Severity Scale (SSS) score \geq 5, or WPI of 4-6, and SSS score \geq 9, [3] a diagnosis of fibromyalgia does not exclude other medical illnesses; fibromyalgia may be diagnosed in adults when all these criteria are met (54).

Two meta-analyses were performed separately to calculate the effect sizes of the TCI subscales (harm avoidance and selfdirectedness) between FMS patients and subjects. Furthermore, healthy negative Hedges' g was taken here to indicate healthy controls scored higher on a dimension. In contrast, positive Hedges' g indicated FMS patients scored higher. Figure 2 presents the effect size of harm avoidance dimension between patients and controls. As seen, there is a significant difference between patients and controls in harm avoidance (Hedge's g = 1.31; SE= 0.17; 95% CI= 0.97 to 1.64; P< 0.001, N= 2,457). Moreover, significant heterogeneity exists across effect sizes (Q= 163.75; P< 0.001). The I2 statistic is 91.75%, and the Tau Squared $(\tau 2)$ is 0.42 (Table 1).

Table 1. S	ummary of	included	studies
------------	-----------	----------	---------

Author	Year/ country	Sample size Sample characteristics		Scale	FMS criteria	Findings	Mean scores and FMS patients	standard deviations Healthy controls
Anderberg et al. (112)	1999 Sweden	76 (FMS patients and healthy control)	Mean age= 48.6 %100 female	TCI	ACR 1990 criteria	The FMS patients scored significantly higher than the HCs in HA, regardless of concomitant psychiatric disorder. High HA is suggested to be strongly associated to anxiety and depression.	HA: 19.9±6.2 SD: 31.8±7.1	HA: 14.70±5 SD: 33.8±5.8

VESAL ET AL

Kim et al. (113)	2007 Korea	80 (FMS patients and healthy control)	Mean age= 39.7 %100 female	TCI	ACR 1990 criteria	FMS patients scored significantly higher in HA and SD scale than health control.	HA: 23.2±6.0 SD: 22.6±5.4	HA: 19.0±6.3 SD: 27.3±12.4															
Verdejo- Garcı'a et al. (114)	2009 Spain	72 (FMS patients and healthy control)	Mean age= 45.8 %100 female	TCI-R	ACR 1990 criteria	FMS patients got significantly higher scores in HA scale than control group.	HA: 101.17±20.8 SD not measured.	HA: 88.86±18.42 SD not measured.															
Lundburg et al. (115)	2009 Sweden	843 (FMS patients and healthy control)	Mean age= 41.2 %100 female	TCI	ACR 1990 criteria	low SD.	SD: 26.2±7.3	HA: 14.7±6.1 SD: 32.6±6.1															
Mazza et al. (57)	2009 Italy	140 (FMS patients and healthy control)	Mean age= 36.3 %59 female	TCI-R	ACR 1990 criteria	controls in the pretreatment and post treatment period with SSRIs.	r HA: 109.5±18.8 Inconsistency in reporting data for SD.	HA: 102.6±18.7 Inconsistency in reporting data for SI															
Glazer et al. (116)	2010 Israel	159 (FMS patients and their first-degree relatives without FMS)	Mean age= 45.1 %100 female	TPQ	ACR 1990 criteria	FMS patients and their relatives had higher scores on HA than relatives without FMS. Personality traits similarities between FMS patients their relatives, especially in HA.	HA: 17.4±6.8 SD not measured.	HA: 12.6±6.3 SD not measured.															
Altunoren et al. (117)	2011 Turkey	102 (FMS patients and healthy control)	Mean age= 35.2 %100 female	TCI	ACR criteria	FMS patients had higher harm avoidance scores and lower self- directedness scores than healthy controls.	HA: 21.8±6.6 SD: 25. 1±7.1	HA: 17.4±4.8 SD: 30.1±5.7															
cantos et al. (33)	2011 Brazil	69 (FMS patients)	Mean age= 46.3 %100 female	TCI	ACR 1990 criteria	FMS patients with current major depressive episode reported higher levels of HA and lower levels of SD compared with non-depressed patients	MDE*absent (a) HA: 18.37±6.85 SD: 31.34±6.86 MDE*present (b) HA: 23.79±6.90 SD: 25.39±7.21	Lack of controls. Two groups of patients were compared.															
Gencay- Can et al. (118)	2012 Turkey	90 (FMS patients and healthy control)	Mean age= 35.3 %100 female	TCI	ACR 1990 criteria	FMS patients had significantly higher HA scores and lower SD scores. High HA scores were associated with impaired functioning, depression, and anxiety symptoms.	Necessary dat	Necessary data not provided.															
Garcia- Fontanals et al. (119)	2016 Spain	80 (FMS patients and healthy control)	Mean age= 47.1 %100 female	TCI-R	ACR 1990 criteria	FMS patients exhibited greater levels o HA and lower SD. Higher HA was associated with higher perceived pain intensity and emotional distress.	f HA: 120.81±14.32 SD: 120.81±14.32	HA: 94.0±16.88 SD: 158.03±15.10															
Ablin et al. 2016 (58) Israel		e	Mean age= 41.7 %89/9 female	TCI-R (140	ACR 2010 criteria	of HA and lower levels of SD an	SD: 57.59±9.09	Lack of controls. Two groups of – patients were															
		patients)		items)		showed a poor adaptive pattern.	Cluster 2 HA: 59.73±11.07 SD: 73.79±7.54	compared.															
Leombruni et al. (22)	2016 Italy	170 (FMS patients and healthy control)	Mean age= 52.04 %100 female	TCI	ACR 2010 criteria	FMS patients scored significantly different from healthy controls on the HA and SD. Cluster 1 patients had higher scores on HA and lower scores on SD and reported more serious symptoms and more severe anxious– depressive symptomatology.	HA: 21.87±6.39 SD: 28.25±6.36	HA: 14.87±5.70 SD: 33.52±6.16															
Garcia- Fontanals et	2017 Spain	80 (FMS patients and healthy	Mean age= 47.1 %100 female	TCI-R	ACR 1990	Patients with FMS showed higher HA than the control group. The presence of a CPS increased HA scores. FMS	with CPS* (a) HA: 124.88±15.73 SD: 139.62±14.92	HA: 98.08±16.61 SD: 158.08±16.08															
al. (49)	opum	control)	,0100 Tellule		criteria	patients with CPS had low SD.	without CPS* (b) HA: 113.93±8.76 SD: 162.47±16.12	55.150.00±10.00															
Santos et al. (51)	2017 Brazil	156 (FMS patients and healthy control)	Mean age= 46.4 %100 female	TCI	ACR 1990 criteria	FMS patients showed increased levels of HA and decreased levels of SD compared to a control group.	HA: 20.77±7.02 SD: 28.85±7.37	HA: 15.67±4.87 SD: 33.04±6.26															
Balbaloglu 2018 et.al. (50) Turkey			2018 patients and	patients and	patients and	patients and	patients and	2018 patients and	patients and	patients and	patients and	patients and	patients and	patients and	patients and	patients and	patients and	Mean age= 40.6	TCI	ACR 1990	Both fibromyalgia groups had significantly higher scores in HA and	with paresthesia (a) HA: 26.39±2.56 SD: 16.51±3.16	HA: 15.02±2.49
	Iurkey	healthy control)	%100 female		criteria	lower scores in SD.	(b) HA: 22.31±2.83 SD: 20.23±3.81	SD: 24.09±3.59															
Dogru et al. (120)	2018 Turkey	155 (FMS patients and healthy control)	Mean age= 41.2 %100 female	TCI	ACR 2010 criteria	FMS patients scored significantly different from healthy controls on the HA. SD scores were not statistically significant.	HA: 20.48±6.81 SD: 26.05±7.66	HA: 16.63±5.81 SD: 25.20±6.86															
Romeo et al. (48)	2022 Italy	108 (FMS patients and healthy control)	Mean age= 50. 7 %100 female	TCI	ACR 2016 criteria	FM patients showed higher alexithymia, higher harm avoidance and lower self-directedness compared with the HC.	HA: 115.9±13.4 SD: 127.9±24.5	HA: 90.8±15.9 SD: 140. 0±15.8															

HA= Harm Avoidance; SD= Self-directedness; TCI= Temperament and Character Inventory; TPQ= Tridimensional Personality Questionnaire. *CPS= Clinical Psychopathological Syndromes

These suggested the observed that heterogeneity was due to actual study differences rather than random error. This necessitates moderator analyses when heterogeneity tests or Q statistics are significant. However, the authors could not perform moderator analyses because of the

limited information in the published studies. This was to determine whether current depression and anxiety symptoms impact FMS personality traits. Therefore, further studies are necessary to examine the impact of depressive and anxiety disorders on FMS personality profiles.

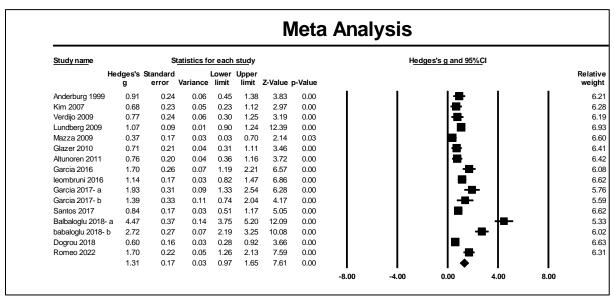


Figure 2. Random-effects meta-analysis forest plot for harm avoidance: Comparison between FMS patients and healthy controls. CI: Confidence Intervals.

A funnel plot (Figure 3) was produced using CMA to demonstrate the distribution of effect sizes by study weight. Because the funnel plot symmetry interpretation was subjective, the tandem method was used to test publication bias (67). First, a fail-safe N was calculated (z=23.51, P<0.000). Egger's regression, which yielded a non-significant bias intercept, was

computed (β = 3.95, t= 1.84, *P*= 0.08). As a whole, these analyses yielded no evidence of substantial publication bias. When data were pooled in a meta-analysis, high harm avoidance was significantly related to an increased risk of FMS (odds ratio= 10.99, 95% CI= 5.93 to 20.38, z= 7.61, *P*< 0.000).

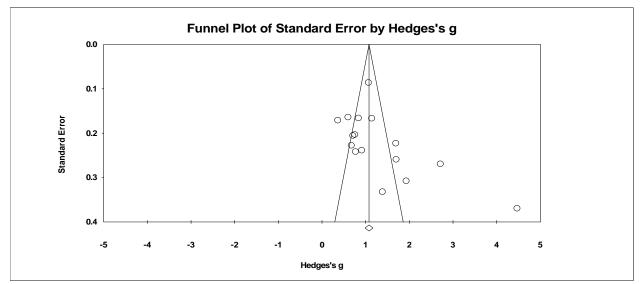
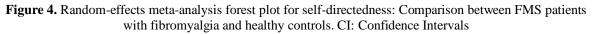


Figure 3. Funnel plot for harm avoidance meta-analysis. The circles represent included studies; the vertical line indicates the estimated mean effect size.

Figure 4 presents the effect size between patients and controls in the self-directedness dimension. There was a significant difference between patients and healthy individuals in self-directedness (Hedge's g= -0.71; SE= 0.25; 95% CI= -1.00 to -0.42; P < 0.001, N= 2,086). Moreover, significant heterogeneity exists across effect sizes (Q= 96.30; P < 0.001). The I2 statistic is 87.54%, and the Tau Squared (τ 2) is

0.23 (Table 2). These suggested that the observed heterogeneity was due to actual differences among studies rather than random error. The researchers were required to perform moderator analyses when the heterogeneity test or Q statistics were significant. However, the authors could not perform moderator analyses because of the limited information in the published studies.

iy nam e		Statistics for each study						Hedges's g	and 95%CI	
H	a'aegbei g	Standard error	Variance		Upper limit	Z-Value	p-Value			ilve Relativ ght weight
arburg 1999	-0.31	0.23	0.05	-0.75	0.14	-1.34	0.18	1 📹	• 7	.47
2007	-0.49	0.22	0.05	-0.93	-0.05	-2.17	0.03		7	.51
fberg 2009	-1.00	0.09	0.01	-1.17	-0.83	-11.67	0.00		8	1.86
toren 2010	-0.77	0.20	0.04	-1.17	-0.37	-3.78	0.00		7	.76
sia 2016	-0.60	0.23	0.05	-1.05	-0.16	-2.66	0.01		7	.49
mbrun i 2016	-0.84	0.16	0.03	-1.16	-0.52	-5.20	0.00		8	3.22
cia 2017-a	-1.17	0.27	0.08	-1.71	-0.63	-4.25	0.00		6	5.91
sia 2017-b	0.27	0.30	0.09	-0.33	0.86	0.89	0.38		-	5.55
tos 2017	-0.61	0.16	0.03	-0.93	-0.29	-3.74	0.00		8	3.21
alogiu 2018- a	-2.22	0.25	0.06	-2.71	-1.73	-8.85	0.00		7	.20
alogiu 2018- t	-1.04	0.21	0.04	-1.44	-0.63	-5.01	0.00		1	.73
ru 2018	0.14	0.16	0.03	-0.17	0.46	0.87	0.38			3.23
100 20 22	-0.59	0.20	0.04	-0.97	-0.21	-3.02	0.00		7	.86
	-0.71	0.15	0.02	-1.00	-0.42	-4.86	0.00	≣		



A funnel plot (Figure 5) was produced using CMA to demonstrate the distribution of effect sizes by study weight. The tandem method was used to test publication bias since the funnel plot symmetry interpretation was subjective (67). First, a fail-safe N was calculated (z= -13.85, P< 0.001). Egger's regression, which yielded a non-significant bias intercept, was

computed (β = 1.40, t= 0.62, *P*= 0.54). Combined, these analyses yielded no evidence of publication bias. In addition, the pooling of data produced an odds ratio of 0.27 (95% CI= 0.16 to 0.46, z= -4.87, *P*< 0.001) per unit decrease in self-directedness score on FMS risk. Studies showed that high self-directedness played a protective role against FMS.

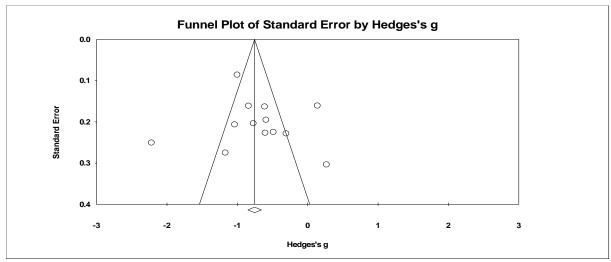


Figure 5. Funnel plot for self-directedness meta-analysis. The circles represent included studies; the vertical line indicates the estimated mean effect size.

Table 2 represents the magnitudes and directions of effect sizes for harm avoidance

and self-directedness included in the metaanalysis. Table 2. Summary of meta-analytic results of the following personality domains: Harm avoidance and Self-

directedness												
Domain	K N		FMS	HS	Pooled effect size Hedge's g	95 % CI		Homogeneity statistics			Egger's <i>t-</i> test for publicati	Trim and fill
					(P)	LL	UL	Q (df)	Р	\mathbf{I}^2	on bias	
Harm avoidance	16	2457	1029	1428	1.31 (0.000)	0.97	1.65	163.75 (14)	0.000	91.75	1.49 (P= 0.16)	0
Self- directedness	13	2086	804	1282	-0.71 (0.000)	-1.00	-0.42	96.30 (12)	0.000	87.54	0.62 (P= 0.54)	0

K= number of studies; N= total number of participants; FMS= fibromyalgia patients; HS= healthy subjects; LL= lower limit; UL= Upper Limit; Q and I^2 = indicate heterogeneity statistics; df= degrees of freedom.

Statistically significant values are reported in bold.

Discussion

This study provided a systematic review and meta-analysis of studies that examined two personality traits between FMS patients and healthy controls. The results suggested that FMS patients would likely display higher harm avoidance and lower self-directedness than healthy subjects. This finding is consistent with patients studies that reported with psychosomatic and other chronic pain disorders, such as temporomandibular disorder (47), tension-type headaches (68), migraines (69,70), and nonspecific musculoskeletal disorders (71). Consistent with the current results, previous review articles have indicated higher harm avoidance and lower selfdirectedness in chronic disorders, such as migraines (72), Parkinson's disease (73), burning mouth syndrome (74), and somatoform disorder (75). Harm avoidance is "a heritable tendency to inhibit or avoid responses to aversive cues" (76). There is some support for a link between harm avoidance and serotonergic activity, as well as the dopamine system (76,77).

People with high harm avoidance are perceived as being excessively worried, fearful, doubtful, easily fatigued, and sensitive to criticism and punishment. Hence, they require more reassurance and encouragement than others (44,47,59). Self-directedness refers to the degree to which something is meaningful and purposeful. Self-directed people trust their abilities and handle difficult situations efficiently (78).

Individuals with low self-directedness are often blaming, destructive, fragile, immature, irresponsible, and lacking an internal locus of control. They also tend to have low selfefficacy, preventing them from successfully showing problem-solving behavior in a given situation; hence, it is difficult to cope with stress (44,59). Self-directed people trust their abilities and handle difficult situations efficiently (78).

The fear-avoidance model and FMS personality profile

It is widely acknowledged that pain is a crucial component of classical conditioning and an influential element in initiating early defensive responses to avoid or minimize the impact of aversive stimuli (79-81). Strategies intended to reduce genuine bodily threats can paradoxically increase suffering and disability when the pain becomes chronic and persists. This might also lead to protective responses that share features with conditioned stimuli and generalize to novel situations (79,82).

A key component of harm avoidance is coping with potentially harmful life events such as ongoing pain (47). Individuals high in harm avoidance are susceptible to pain-related fear because they can easily acquire conditioned avoidant responses to aversive stimuli. As a result, they tend to respond strongly to previously established signals of noxious stimuli and learn to avoid punishment and novelty passively (44,60,83). Additionally, harm avoidance may predispose some patients to fear avoidance behavior, which would further worsen their disability and increase pain (60,84).

According to the fear-avoidance model, highharm avoidance is crucial in anticipating pain, ruminating, and worrying. These negative appraisals may lead to pain-related fear and avoidance of events or activities, resulting in greater disability and depression. Subsequently, an endless loop of fear and avoidance is initiated by the interaction between fearavoidance beliefs, behavioral performance, and disability. In addition, patients' inability to handle events efficiently and set meaningful life goals increases their vulnerability to pain. For this reason, FMS sufferers scoring low in self-directedness may find it difficult to control and positively influence an aversive situation, stop ruminating, overcome obstacles, and engage in more active coping behaviors according to their objectives and values (22,44,59,60) (Figure 6). Consequently, being high in harm avoidance and low in selfdirectedness leaves patients vulnerable and unable to deal with stressful situations, such as fibromyalgia (22).

The impact of harm avoidance and selfdirectedness on pain perception

Pain perception is influenced by harm avoidance, which is associated with serotonin (85). The higher the harm avoidance score, the greater the perceived pain intensity (83). Evidence shows that higher harm avoidance scores are associated with increased pain ratings and reduced pain tolerance in healthy individuals (86). Studies have shown that serotonin is a key neuromodulator of pain transmission in descending nociceptive modulatory pathways associated with FMS One major hypothesis regarding (44). fibromyalgia is serotonergic dysfunction, supported by low serotonin levels (87,88). Moreover, evidence shows the efficacy of Reuptake Inhibitors Selective Serotonin Serotonin-Norepinephrine (SSRIs) and Inhibitors (SNRIs) in Reuptake FMS management (89). A reduction in harm avoidance scores was found in studies of patients with depression and generalized anxiety disorders who were taking Tricyclic Antidepressants (TCA) or SSRIs (86). Furthermore, harm-avoidant personalities are predisposed to react intensely to signals of aversive stimuli, associated with decreased endogenous analgesia. Several brain imaging studies have demonstrated that activating specific brain structures during harm avoidance behavior also affects endogenous analgesia (90). Furthermore, one study found that participants with high harm avoidance reported enhanced pain perception, whereas those with high self-directedness reported less severe pain. According to this study, self-directedness was argued to be a protective factor against chronic pain. This means that patients with a higher internal locus of control, which involves a higher level of self-efficacy, are less likely to experience significant pain (91).

In summary, regarding pain stimulus intensity, harm avoidance may influence an individual's perception of pain intensity within which pain is perceived as threatening. However, self-directedness may play the opposite role: the higher the self-directedness score, the lower the perceived intensity of pain experienced by the patient. Thus, patients with a personality characterized by high harm avoidance and low self-directedness may find it difficult to deal with chronic pain (92). Although complex human experiences, such as pain, require a multidimensional perspective, further studies are necessary.

Mood and FMS personality profile

Regarding the high comorbidity of depressive and anxiety disorders with fibromyalgia (93,94), several studies have shown that low self-directedness and high harm avoidance are also associated with mood disorders (95,96). Additionally, there was an association between higher harm avoidance scores and an increased risk of suicidal ideation and attempts (97).

Anxiety is related to pain catastrophizing, fear of movement, and avoidant behavior (98). Depressive symptoms may promote pain sensation and functional disability (99) in patients with fibromyalgia. Furthermore, a vicious cycle may be established following the repeated occurrence of pain sensation, depression, and anxiety, which may prompt greater pain sensitivity (65).

An explanation for the association between personality traits and mood could be the gray matter volume of the medial PreFrontal Cortex (mPFC), which has been linked to anxiety and depression symptoms. Additionally, the higher the trait of harm avoidance, the lower the level of mPFC metabolic activity. In particular, the mPFC plays a crucial role in fear conditioning as patients with chronic pain perceive pain as a threat. Glutamate mediates conditioned fear responses, leading to maladaptive behaviors such as fatigue, mood disorders, and anxiety. Chronic pain is associated with reduced glutamate content in the mPFC.

This, in turn, is significantly correlated with harm avoidance symptoms, such as excessive fear and worry, pessimistic thinking, fatigueproneness, and sensitivity to punishment and criticism (100). Sleep disturbances are the second pathway through which personality may be associated with mood disorders and fibromyalgia. Studies have shown that participants with insomnia reported significantly greater harm avoidance and lower self-directedness than good sleepers. Sleep and circadian dysregulation appear to be related to harm avoidance and self-directedness, which are considered precursors to mood disorders (101). A patient's mood during testing notably affects personality traits measurement (60). Owing to the high prevalence of mood disorders in patients with FMS (93,98), measurement bias for personality traits may occur, necessitating the control of concomitant depression and anxiety disorders in future studies (60).

As noted by Conversano et al., because of the high prevalence of Axis I psychopathologies in FMS patients, the use of a comprehensive personality model and the control of depression and anxiety seems to be very relevant for a better understanding of the "FMS personality profile" (102). Further studies are needed to determine whether the control of mood disturbances affects personality domain assessment in patients with FMS.

Gender and FMS personality profile

Many studies have compared men and women based on Cloninger's temperament and character dimensions (103,104) that found significant effects of gender on personality dimensions (104). In their meta-analysis, Miettunen et al. (105) reported that women scored consistently higher in harm avoidance than men. Furthermore, personality studies have reported high harm avoidance in somatic disorders (106,107), which were shown to be more prevalent in females (reported at least 50% more than in men) and associated with a higher somatic symptom burden (108,109).

Although evidence indicates that fibromyalgia is more prevalent in women (almost 90%), Wolf et al. argued that there was a gender bias in diagnosing and evaluating FMS. Two large population studies have indicated that 60.8% and 60.5% of patients with fibromyalgia are women (110).

However, FMS occurrence in males has rarely been investigated, so there is still limited empirical evidence on the psychological characteristics of men with FMS (111). Notably, in this meta-analysis, almost 2% (20 patients) of FMS patients were men. Thus, the observed difference in effect sizes between FMS patients and healthy participants might not reflect male FMS patients' personality characteristics. Generalizing the current findings to male FMS patients warrants further research.

Although the present study provided an overview of the literature, several limitations should be mentioned. First, the personality assessments (TCI and TPQ) were self-reported. Second, the choice of scientific databases and the inclusion criteria could lead to excluding some important studies in this field.

Third, most of the studies included female participants, and thus gender differences were left partially uncontrolled.

Fourth, this paper focused on the harm avoidance and self-directedness of Cloninger's model and did not review other features; this is among the study limitations-finally, not all studies controlled for current depression and anxiety. Despite the limitations outlined, further controlled studies with larger samples are needed before a substantial conclusion is drawn.

Conclusion

This study provides a comprehensive overview of the current literature on the role of harm avoidance and self-directedness as personality dimensions in FMS. Assessment of personality also facilitates awareness of the patient's strengths, weaknesses, and goals, contributing to optimizing nonpharmacological therapies. Considering the findings, early identification and evaluation of a profile with higher harm avoidance and lower self-directedness may contribute to conceptualizing the underlying complex mechanisms of FMS and improving current treatments and management planning.

Timely personality assessments may identify patients more prone to developing psychiatric illnesses and help those more resistant to treatment and more vulnerable to entering the vicious cycle of pain and disability.

However, much more research is needed to define better the role of personality characteristics in FMS pathogenesis and symptoms. In addition, it is imperative to establish useful models for studying and treating fibromyalgia.

Finally, in the clinical evaluation of FMS patients, we should not only examine the pain and the number of tender points. It should also be combined with a careful personality assessment and diagnosing and treating comorbid psychological disorders.

Ethical considerations

The authors have no conflicts of interest to declare. All analyses were secondary, and the primary data were anonymized. For this type of study, formal consent is not required. The study was performed with the approval of the ethics committee of the Isfahan University of Medical Sciences (IR.MUI.REC.1395.1.149) and the Research Ethics Committees of the University of Isfahan (IR.UI.REC.1400.001).

References

1. Han CL, Sheng YC, Wang SY, Chen YH, Kang JH. Serum proteome profiles revealed dysregulated proteins and mechanisms associated with fibromyalgia syndrome in women. Sci Rep 2020; 10(1): 1-11.

2. Gyorfi M, Rupp A, Abd-Elsayed A. Fibromyalgia pathophysiology. Biomedicines 2022; 10(12): 3070.

3. Bair MJ, Krebs EE. Fibromyalgia. Ann Intern Med 2020; 172(5): ITC33.

4. Häuser W, Sarzi-Puttini P, Mary-Ann F. Fibromyalgia syndrome: Under-, over-and misdiagnosis. Clin Exp Rheumatol 2019; 37(116): 90-97.

5. Grayston R, Czanner G, Elhadd K, Goebel A, Frank B, Üçeyler N, et al. A systematic review and meta-analysis of the prevalence of small fiber pathology in fibromyalgia: Implications for a new paradigm in fibromyalgia etiopathogenesis. Semin Arthritis Rheum 2019; 48(5): 933-40.

6. Bucourt E, Martaillé V, Mulleman D, Goupille P, Joncker-Vannier I, Huttenberger B, et al. Comparison of the Big Five personality traits in fibromyalgia and other rheumatic diseases. Joint Bone Spine 2017; 84(2): 203-7.

7. Sarzi-Puttini P, Giorgi V, Marotto D, Atzeni F. Fibromyalgia: An update on clinical characteristics, aetiopathogenesis and treatment. Nat Rev Rheumatol 2020; 16(11): 645-60.

8. Arnold LM, Bennett RM, Crofford LJ, Dean LE, Clauw DJ, Goldenberg DL, et al. AAPT Diagnostic Criteria for Fibromyalgia. J Pain 2019; 20(6): 611-28.

9. Koca TT, Tugan CB, Koçyiğit BF, Nacitarhan V. Fibromyalgia awareness in women aged between 18 and 75 years: A current view to fibromyalgia. Journal of public health 2019; 27(6): 491-7.

10. Di Tella M, Ghiggia A, Tesio V, Romeo A, Colonna F, Fusaro E, et al. Pain experience in fibromyalgia syndrome: The role of alexithymia and psychological distress. J Affect Disord 2017; 208: 87-93.

11. Schaefer C, Mann R, Masters ET, Cappelleri JC, Daniel SR, Zlateva G, et al. The comparative burden of chronic widespread pain and fibromyalgia in the United States. Pain Pract 2016; 16(5): 565-79.

12. Wolfe F, Brähler E, Hinz A, Häuser W. Fibromyalgia prevalence, somatic symptom reporting, and the dimensionality of polysymptomatic distress: Results from a survey of the general population. Arthritis Care Res 2013; 65(5): 777-85.

13. Mascarenhas RO, Souza MB, Oliveira MX, Lacerda AC, Mendonça VA, Henschke N, et al. Association of therapies with reduced pain and improved quality of life in patients with fibromyalgia: A systematic review and meta-analysis. JAMA Intern Med 2021; 181(1): 104-12.

14. Hackshaw K. Assessing our approach to diagnosing Fibromyalgia. Expert Rev Mol Diagn 2020; 20(12): 1171-81.

15. Freitas RP de A, Andrade SC de, Spyrides MHC, Micussi MTABC, Sousa MBC de. Impacts of social support on symptoms in Brazilian women with fibromyalgia. Rev Bras Reumatol 2017; 57(3): 197-203.

16. D'Onghia M, Ciaffi J, Ruscitti P, Cipriani P, Giacomelli R, Ablin JN, et al. The economic burden of fibromyalgia: A systematic literature review. Semin Arthritis Rheum 2022; 56: 152060.

 Maugars Y, Berthelot JM, Le Goff B, Darrieutort-Laffite C. Fibromyalgia and associated disorders: From pain to chronic suffering, from subjective hypersensitivity to hypersensitivity syndrome. Front Med 2021; 8: 666914.
 Vojnović L, Popović D, Vidić J, Panić DS, Aleksandrić T, Knežević A. Generalized pain hypersensitivity in

fibromyalgia patients. Acta medica Median 2023; 62(2): 15-22.

19. Bell T, Trost Z, Buelow MT, Clay O, Younger J, Moore D, et al. Meta-analysis of cognitive performance in fibromyalgia. J Clin Exp Neuropsychol 2018; 40(7): 698-714.

20. Mathkhor A, Ibraheem N. Prevalence and impact of obesity on fibromyalgia syndrome and its allied symptoms. J Fam Med Prim Care 2023; 12(1): 123.

21. Creed F. A review of the incidence and risk factors for fibromyalgia and chronic widespread pain in population-based studies. Pain 2020; 161(6): 1169-76.

22. Leombruni P, Zizzi F, Miniotti M, Colonna F, Castelli L, Fusaro E, et al. Harm avoidance and self-directedness characterize fibromyalgic patients and the symptom severity. Front Psychol 2016; 7: 579.

23. Billones R, Lukkahatai N, Saligan L. What works in mindfulness interventions for medically unexplained symptoms? A systematic review. Asian Pac Isl Nurs J 2020; 5(1): 21-34.

24. Ramírez-Maestre C, Martínez AEL, Zarazaga RE. Personality characteristics as differential variables of the pain experience. J Behav Med 2004; 27(2): 147-65.

25. Montoro CI, Reyes del Paso GA. Personality and fibromyalgia: Relationships with clinical, emotional, and functional variables. Pers Individ Dif 2015; 85: 236-44.

26. Da Silva JAP, Jacobs JWG, Branco JC, Canaipa R, Gaspar MF, Griep EN, et al. Can health care providers

recognise a fibromyalgia personality? Clin Exp Rheumatol 2017; 35(105): 43-49.

27. Kadimpati S, Zale EL, Hooten MW, Ditre JW, Warner DO. Associations between neuroticism and depression in relation to catastrophizing and pain-related anxiety in chronic pain patients. PLoS One 2015; 10(4): e0126351. 28. Seto A, Han X, Price LL, Harvey WF, Bannuru RR, Wang C. The role of personality in patients with fibromyalgia. Clin Rheumatol 2019; 38(1): 149-57.

29. Kern A, Kramm C, Witt CM, Barth J. The influence of personality traits on the placebo/nocebo response: A systematic review. J Psychosom Res 2020; 128: 109866.

30. Hajek A, Bock JO, König HH. The role of personality in health care use: Results of a population-based longitudinal study in Germany. PLoS One 2017; 12(7): e0181716.

31. Ko KM, Moon SJ, Koh JH, Pae CU, Min JK. Contribution of personality traits, psychological factors, and health-related quality of life to medication adherence in patients with rheumatoid arthritis. Yonsei Med J 2020; 61(5): 406-15.

32. Wranker LS, Rennemark M, Elmståhl S, Berglund J. The influence of personality traits on perception of pain in older adults – Findings from the Swedish National Study on Aging and Care – Blekinge study. Scand J Pain 2015; 7(1): 3-8.

33. Santos D de M, Lage LV, Jabur EK, Kaziyama HHS, Iosifescu DV, de Lucia MCS, et al. The association of major depressive episode and personality traits in patients with fibromyalgia. Clinics 2011; 66(6): 973-8.

34. Di Tella M, Castelli L. Alexithymia and fibromyalgia: Clinical evidence. Front Psychol 2013; 4: 909.

35. van Middendorp H, Kool MB, van Beugen S, Denollet J, Lumley MA, Geenen R. Prevalence and relevance of type D personality in fibromyalgia. Gen Hosp Psychiatry 2016; 39: 66-72.

36. Galvez-Sánchez CM, Duschek S, Del Paso GAR. Psychological impact of fibromyalgia: Current perspectives. Psychol Res Behav Manag 2019; 12: 117-27.

37. Torres X, Bailles E, Valdes M, Gutierrez F, Peri JM, Arias A, et al. Personality does not distinguish people with fibromyalgia but identifies subgroups of patients. Gen Hosp Psychiatry 2013; 35(6): 640-48.

38. Malin K, Littlejohn G. Personality and fibromyalgia syndrome. Open Rheumatol J 2012; 6(1): 273.

39. Johannsson V. Does a fibromyalgia personality exist? J Musculoskelet Pain 1993; 1(3-4): 245-52.

40. Conrad R, Wegener I, Geiser F, Kleiman A. Temperament, character, and personality disorders in chronic pain topical collection on psychiatric management of pain. Curr Pain Headache Rep 2013; 17(3): 1-9.

41. Cloninger CR, Svrakic DM, Przybeck TR. A psychobiological model of temperament and character. Arch Gen Psychiatry 1993; 50(12): 975-90.

42. Conrad R, Schilling G, Bausch C, Nadstawek J, Wartenberg HC, Wegener I, et al. Temperament and character personality profiles and personality disorders in chronic pain patients. Pain 2007; 133(1-3): 197-209.

43. Farmer RF, Goldberg LR. A psychometric evaluation of the revised Temperament and Character Inventory (TCI-R) and the TCI-140. Psychol Assess 2008; 20(3): 281-91.

44. Naylor B, Boag S, Gustin SM. New evidence for a pain personality? A critical review of the last 120 years of pain and personality. Scand J Pain 2017; 17: 58-67.

45. Lundberg G, Anderberg UM, Gerdle B. Personality features in female fibromyalgia syndrome. J Musculoskelet Pain 2009; 17(2): 117-30.

46. Vesal M, Asgari K, Roohafza H, Adibi P. [Personality traits and fibromyalgia syndrome]. Journal of Babol University of Medical Sciences 2022; 24(1): 510-25. (Persian)

47. Gustin SM, Burke LA, Peck CC, Murray GM, Henderson LA. Pain and personality: Do individuals with different forms of chronic pain exhibit a mutual personality? Pain Pract 2016; 16(4): 486-94.

48. Romeo A, Benfante A, Geminiani GC, Castelli L. Personality, defense mechanisms and psychological distress in women with fibromyalgia. Behav Sci (Basel) 2022; 12(1): 10-21.

49. García-Fontanals A, Portell M, García-Blanco S, Poca-Dias V, García-Fructuoso F, López-Ruiz M, et al. Vulnerability to psychopathology and dimensions of personality in patients with fibromyalgia. Clin J Pain 2017; 33(11): 991-7.

50. Balbaloglu O, Tanik N, Alpayci M, Ak H, Karaahmet E, Inan LE. Paresthesia frequency in fibromyalgia and its effects on personality traits. Int J Rheum Dis 2018; 21(7): 1343-9.

51. Santos DM, Lage LV, Jabur EK, Kaziyama HHS, Iosifescu DV, De Lucia MCS, et al. The influence of depression on personality traits in patients with fibromyalgia: A case-control study. Clin Exp Rheumatol 2017; 35: 13-19.

52. Page MJ, Moher D, Bossuyt PM, Boutron I, Hoffmann TC, Mulrow CD, et al. PRISMA 2020 explanation and elaboration: updated guidance and exemplars for reporting systematic reviews. BMJ 2021; 372: n160.

53. Gillespie NA, Cloninger CR, Heath AC, Martin NG. The genetic and environmental relationship between Cloninger's dimensions of temperament and character. Pers Individ Dif 2003; 35(8): 1931-46.

54. Wolfe F, Clauw DJ, Fitzcharles MA, Goldenberg DL, Häuser W, Katz RL, et al. 2016 Revisions to the 2010/2011 fibromyalgia diagnostic criteria. Semin Arthritis Rheum 2016; 46(3): 319-29.

55. Huedo-Medina TB, Sánchez-Meca J, Marín-Martínez F, Botella J. Assessing heterogeneity in meta-analysis: Q statistic or I 2 Index? Psychol Methods 2006; 11(2): 193-206.

2009; 50(3): 240-4.

56. Soeken KL, Sripusanapan A. Assessing publication bias in meta-analysis. Nurs Res 2003; 52(1): 57-60. 57. Mazza M, Mazza O, Pomponi M, Di Nicola M, Padua L, Vicini M, et al. What is the effect of selective serotonin reuptake inhibitors on temperament and character in patients with fibromyalgia? Compr Psychiatry

58. Ablin JN, Zohar AH, Zaraya-Blum R, Buskila D. Distinctive personality profiles of fibromyalgia and chronic fatigue syndrome patients. Peer J 2016; 4: e2421.

59. Conrad R, Wegener I, Geiser F, Kleiman A. Temperament, character, and personality Disorders in Chronic Pain. Curr Pain Headache Rep 2013; 17(3): 318.

60. Conrad R, Schilling G, Bausch C, Nadstawek J, Wartenberg HC, Wegener I, et al. Temperament and character personality profiles and personality disorders in chronic pain patients. Pain 2007; 133(1): 197-209.

61. Pelissolo A, Mallet L, Baleyte J-M, Michel G, Cloninger CR, Allilaire J-F, et al. The Temperament and Character Inventory-Revised (TCI-R): Psychometric characteristics of the French version. Acta Psychiatr Scand 2005; 112(2): 126-33.

62. Hansenne M, Delhez M, Cloninger CR. Psychometric properties of the Temperament and Character Inventory–Revised (TCI–R) in a Belgian sample. J Pers Assess 2005; 85(1): 40-49.

63. Atiye M, Miettunen J, Raevuori-Helkamaa A. A meta-analysis of temperament in eating disorders. Eur Eat Disord Rev 2015; 23(2): 89-99.

64. Wolfe F, Clauw DJ, Fitzcharles MA, Goldenberg DL, Katz RS, Mease P, et al. The American College of Rheumatology preliminary diagnostic criteria for fibromyalgia and measurement of symptom severity. Arthritis Care Res 2010; 62(5): 600-10.

65. Galvez-Sánchez CM, Montoro CI, Duschek S, Reyes del Paso GA. Depression and trait-anxiety mediate the influence of clinical pain on health-related quality of life in fibromyalgia. J Affect Disord 2020; 265: 486-95.

66. Wolfe F, Häuser W. Fibromyalgia diagnosis and diagnostic criteria. Ann Med 2011; 43(7): 495-502.

67. Ferguson CJ, Brannick MT. Publication bias in psychological science: Prevalence, methods for identifying and controlling, and implications for the use of meta-analyses. Psychol Methods 2012; 17(1): 120-28.

68. oz C, Velioglu S, Ozmenoglu M, Sayar K, Alioglu Z, Yalman B, et al. Temperament and character profiles of patients with tension-type headache and migraine. Psychiatry Clin Neurosci 2004; 58(5): 536-43.

69. Mongini F, Fassino S, Rota E, Deregibus A, Levi M, Monticone D, et al. The temperament and character inventory in women with migraine. J Headache Pain 2005; 6(4): 247-9.

70. Abbate-Daga G, Fassino S, Lo Giudice R, Rainero I, Gramaglia C, Marech L, et al. Anger, depression and personality dimensions in patients with migraine without aura. Psychother Psychosom 2007; 76(2): 122-8.

71. Malmgren-Olsson EB, Bergdahl J. Temperament and character personality dimensions in patients with nonspecific musculoskeletal disorders. Clin J Pain 2006; 22(7): 625-31.

72. Garramone F, Baiano C, Russo A, D'Iorio A, Tedeschi G, Trojano L, et al. Personality profile and depression in migraine: A meta-analysis. Neurol Sci 2020; 41(3): 543-54.

73. Santangelo G, Garramone F, Baiano C, D'Iorio A, Piscopo F, Raimo S, et al. Personality and Parkinson's disease: A meta-analysis. Park Relat Disord 2018; 49: 67-74.

74. Galli F, Lodi G, Sardella A, Vegni E. Role of psychological factors in burning mouth syndrome: A systematic review and meta-analysis. Cephalalgia 2017; 37(3): 265-77.

75. Rezaei F, Hemmati A, Rahmani K, Komasi S. A systematic review of personality temperament models related to somatoform disorder with main focus on meta-analysis of Cloninger's theory components. Indian J Psychiatry 2020; 62(5): 462-9.

76. Láng A. Harm avoidance BT - Encyclopedia of personality and individual differences. In: Zeigler-Hill V, Shackelford TK. (editors). Cham: Springer International Publishing; 2020: 1886-8.

77. Chen CY, Lin SH, Li P, Huang WL, Lin YH. The role of the harm avoidance personality in depression and anxiety during the medical internship. Med (United States) 2015; 94(2): e389.

78. Garcia D, Cloninger KM, Lester N, Cloninger CR. Self-directedness BT- Encyclopedia of personality and individual differences. In: Zeigler-Hill V, Shackelford TK. (editors). New York: Springer International Publishing; 2020: 4705-8.

79. Meulders A. From fear of movement-related pain and avoidance to chronic pain disability: a state-of-the-art review. Curr Opin Behav Sci 2019; 26: 130-6.

80. Vlaeyen JWS. Learning to predict and control harmful events: Chronic pain and conditioning. Pain 2015; 156(4): \$86-93.

81. Vlaeyen JWS, Linton SJ. Fear-avoidance model of chronic musculoskeletal pain: 12 years on. Pain 2012; 153(6): 1144-7.

82. Leeuw M, Goossens MEJB, Linton SJ, Crombez G, Boersma K, Vlaeyen JWS. The fear-avoidance model of musculoskeletal pain: Current state of scientific evidence. J Behav Med 2007; 30(1): 77-94.

83. Pud D, Eisenberg E, Sprecher E, Rogowski Z, Yarnitsky D. The tridimensional personality theory and pain: Harm avoidance and reward dependence traits correlate with pain perception in healthy volunteers. Eur J Pain 2004; 8(1): 31-8.

84. Vlaeyen JWS, Linton SJ. Fear-avoidance and its consequences in chronic musculoskeletal pain: A state of the art. Pain 2000; 85(3): 317-32.

85. Licht CL, Mortensen EL, Hjordt LV, Stenbæk DS, Arentzen TE, Nørremølle A, et al. Serotonin transporter gene (SLC6A4) variation and sensory processing sensitivity—Comparison with other anxiety-related temperamental dimensions. Mol Genet Genomic Med 2020; 8(8): e1352.

86. Nahman-Averbuch H, Yarnitsky D, Sprecher E, Granovsky Y, Granot M. Relationship between personality traits and endogenous analgesia: The role of harm avoidance. Pain Pract 2016; 16(1): 38-45.

87. Paredes S, Cantillo S, Candido KD, Knezevic NN. An association of serotonin with pain disorders and its modulation by estrogens. Int J Mol Sci 2019; 20(22): 5729.

88. Cassisi G, Sarzi-Puttini P, Casale R, Cazzola M, Boccassini L, Atzeni F, et al. [Pain in fibromyalgia and related conditions]. Reumatismo 2014; 66(1): 72-86. (Italian)

89. Wang L, Tobe J, Au E, Tran C, Jomy J, Oparin Y, et al. Selective serotonin reuptake inhibitors and serotonin– norepinephrine reuptake inhibitors as adjuncts for postoperative pain management: Systematic review and metaanalysis of randomised controlled trials. Br J Anaesth 2022; 128(1): 118-34.

90. Nir RR, Yarnitsky D. Conditioned pain modulation. Curr Opin Support Palliat Care 2015; 9(2): 131-7.

91. Facchin F, Barbara G, Saita E, Erzegovesi S, Martoni RM, Vercellini P. Personality in women with endometriosis: Temperament and character dimensions and pelvic pain. Hum Reprod 2016; 31(7): 1515-21.

92. García-Fontanals A, García-Blanco S, Portell M, Pujol J, Poca-Dias V, García-Fructuoso F, et al. Cloninger's psychobiological model of personality and psychological distress in fibromyalgia. Int J Rheum Dis 2016; 19(9): 852-63.

93. Galvez-Sánchez CM, Del Paso GAR. Diagnostic criteria for fibromyalgia: Critical review and future perspectives. J Clin Med 2020; 9(4): 1219.

94. Hadlandsmyth K, Dailey DL, Rakel BA, Zimmerman MB, Vance CGT, Merriwether EN, et al. Somatic symptom presentations in women with fibromyalgia are differentially associated with elevated depression and anxiety. J Health Psychol 2020; 25(6): 819-29.

95. Tominaga Y, Aomori T, Hayakawa T, Kijima N, Morisky DE, Takahashi K, et al. Possible associations of personality traits representing harm avoidance and self-directedness with medication adherence in Japanese patients with type 2 diabetes. J Pharm Heal Care Sci 2018; 4(1): 1-7.

96. Zaninotto L, Solmi M, Toffanin T, Veronese N, Cloninger CR, Correll CU. A meta-analysis of temperament and character dimensions in patients with mood disorders: Comparison to healthy controls and unaffected siblings. J Affect Disord 2016; 194: 84-97.

97. Su MH, Chen HC, Lu ML, Feng J, Chen IM, Wu CS, et al. Risk profiles of personality traits for suicidality among mood disorder patients and community controls. Acta Psychiatr Scand 2018; 137(1): 30-8.

98. Hadlandsmyth K, Dailey DL, Rakel BA, Zimmerman MB, Vance CGT, Merriwether EN, et al. Somatic symptom presentations in women with fibromyalgia are differentially associated with elevated depression and anxiety. J Health Psychol 2020; 25(6): 819-29.

99. Homann D, Stefanello JMF, Góes SM, Breda CA, Paiva E dos S, Leite N. Stress perception and depressive symptoms: Functionality and impact on the quality of life of women with fibromyalgia. Rev Bras Reumatol 2012; 52(3): 319-30.

100. Naylor B, Hesam-Shariati N, McAuley JH, Boag S, Newton-John T, Rae CD, et al. Corrigendum: Reduced glutamate in the medial prefrontal cortex is associated with emotional and cognitive dysregulation in people with chronic pain. Front Neurol 2022; 13: 460034.

101. Palagini L, Domschke K, Benedetti F, Foster RG, Wulff K, Riemann D. Developmental pathways towards mood disorders in adult life: Is there a role for sleep disturbances? J Affect Disord 2019; 243: 121-32.

102. Conversano C, Marchi L, Ciacchini R, Carmassi C, Contena B, Bazzichi LM, et al. Personality traits in Fibromyalgia (FM): Does FM personality exists? A systematic review. Clin Pract Epidemiol Ment Heal 2018; 14: 223-32.

103. Fresán A, Robles-García R, López-Avila A, Cloninger CR. Personality differences according to age and sex in a Mexican sample using the Temperament and Character Inventory-Revised. Compr Psychiatry 2011; 52(6): 774-9.

104. Brändström S, Richter J, Przybeck T. Distributions by age and sex of the dimensions of temperament and character inventory in a cross-cultural perspective among Sweden, Germany, and the USA. Psychol Rep 2001; 89(3): 747-58.

105. Miettunen J, Veijola J, Lauronen E, Kantojärvi L, Joukamaa M. Sex differences in Cloninger's temperament dimensions- a meta-analysis. Compr Psychiatry 2007; 48(2): 161-9.

106. Huang WL, Chen TT, Chen IM, Chang LR, Lin YH, Liao SC, et al. Harm avoidance and persistence are associated with somatoform disorder psychopathology: A study in Taiwan. J Affect Disord 2016; 196: 83-86.

107. Claes SJ, Campen E Van, Van Den Eede F, Moorkens G, Schotte C, Schacht R, et al. Use of the Temperament and Character Inventory (TCI) for assessment of personality in chronic fatigue syndrome. Psychosomatics 2009; 50(2): 147-54.

108. Ballering AV, Bonvanie IJ, Olde Hartman TC, Monden R, Rosmalen JGM. Gender and sex independently associate with common somatic symptoms and lifetime prevalence of chronic disease. Soc Sci Med 2020; 253: 112968.

109. Kapfhammer HP. Somatic symptoms in depression. Dialogues Clin Neurosci 2006; 8(2): 227-39.

110. olfe F, Walitt B, Perrot S, Rasker JJ, Häuser W. Fibromyalgia diagnosis and biased assessment: Sex, prevalence and bias. PLoS One 2018; 13(9): e0203755.

111. Conversano C, Ciacchini R, Orrù G, Bazzichi L, Gemignani A, Miniati M. Gender differences on psychological factors in fibromyalgia: A systematic review on the male experience. Clin Exp Rheumatol 2021; 39(3): S174-85.

112. Anderberg UM, Forsgren T, Ekselius L, Marteinsdottir I, Hallman J. Personality traits on the basis of the Temperament and Character Inventory in female fibromyalgia syndrome patients. Nord J Psychiatry 1999; 53(5): 353-9.

113. Kim TS, Pae CU, Jeong JT, Kim SD, Chung KI, Lee C. Temperament and character dimensions in patients with atopic dermatitis. J Dermatol 2006; 33(1): 10-15.

114. Verdejo-Garcia A, Lopez-Torrecillas F, Calandre EP, Delgado-Rodriguez A, Bechara A. Executive Function and decision-making in women with fibromyalgia. Arch Clin Neuropsychol 2009; 24(1): 113-22.

115. Lundberg G, Anderberg UM, Gerdle B. Personality features in female fibromyalgia syndrome. J Musculoskelet Pain 2009; 17(2): 117-30.

116. Glazer Y, Buskila D, Cohen H, Ebstein RP, Neumann L. Differences in the personality profile of fibromyalgia patients and their relatives with and without fibromyalgia. Clin Exp Rheumatol 2010; 28(6 Suppl 63): S27-32.

117. Altunören Ö, Orhan FÖ, Nacitarhan V, Özer A, Karaaslan MF, Altunören O. [Evaluation of depression, temperament and character profiles in female patients with fibromyalgia syndrome]. Noro Psikiyatr Ars 2011; 48(1): 31-38. (Turkish)

118. Gencay-Can A, Can SS. Temperament and character profile of patients with fibromyalgia. Rheumatol Int 2012; 32(12): 3957-61.

119. Garcia-Fontanals A, García-Blanco S, Portell M, Pujol J, Poca-Dias V, García-Fructuoso F, et al. Cloninger's psychobiological model of personality and psychological distress in fibromyalgia. Int J Rheum Dis 2016; 19(9): 852-63.

120. Dogru A, Balkarli A, Tepeli E, Aydin E, Cobankara V. Association of synaptosomal-associated protein 25 (SNAP-25) gene polymorphism with temperament and character traits in women with fibromyalgia syndrome. Rev Psiquiatr Clin 2018; 45(4): 88-93.